





# SLOVENE PAPER INDUSTRY

Cases and Challenges of Circular Economy in Paper Mills and Paper Converting Companies

Tadej Gosak, Paloma d.d.

President of the Paper and Paper Converting Industry Association

# SLOVENE PAPER IN PAPER CONVERTING INDUSTRY TODAY



111 companies

7 large 9 medium 11 small 83 micro

4.071

employees

among

37

top

Slovene

exporters

5/6

paper mills

751m € revenues

532m: € exports

43,729€

value added / employee 280m€

investments in the last 10 years

3.5%

of Slovene exports by converting sector in €

# PAPER PRODUCTION in 2014



- >> global paper production: +0.7%
- >> paper production in EU (CEPI countries): -0.3%= 91m tons of paper and board



>> paper production in Slovenia: +7.6%, Jan-Aug 2015: +2.5%

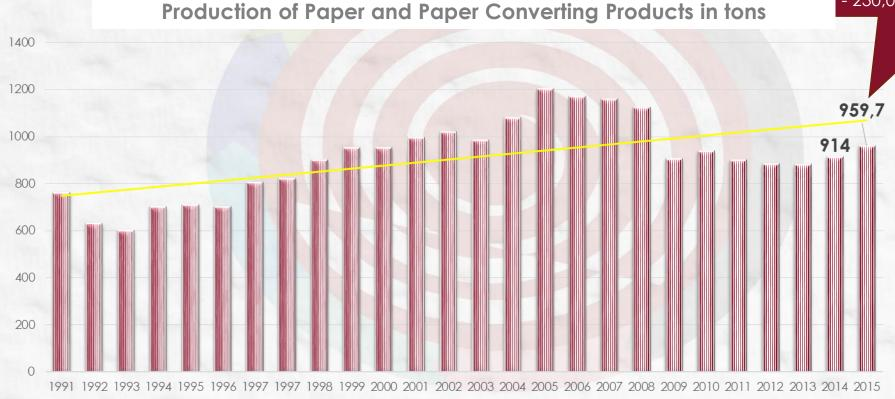






#### Of which about:

- 730,000 tons of paper and
- 230,000 tons of paper products



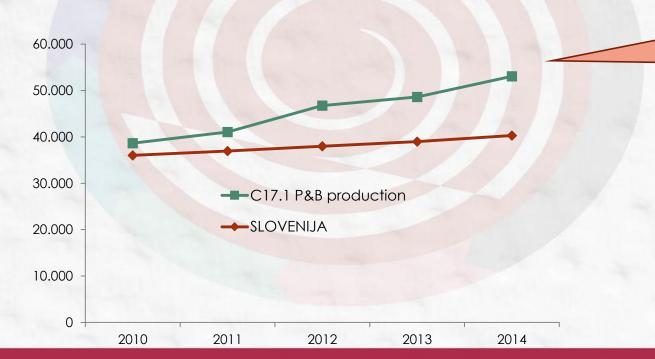




## VALUE ADDED PER EMPLOYEE



						Indeks
	2010	2011	2012	2013	2014	14/13
SLOVENIA	36.044	36.966	38.006	39.011	40.324	103,4
C Converting sector	34.205	35.567	36.374	38.276	40.993	107,1
C 17 - P & B production and converting	34.246	36.228	37.958	38.615	43.729	113,2
C17.1 P&B production	38.665	41.071	46.761	48.624	53.069	109,1
C17.2 P&B converting	30.773	32.500	32.177	32.780	35.968	109,7



It represents 2.5% of total value added generated by the converting sector









Public IMAGE of the paper and paper converting industry....



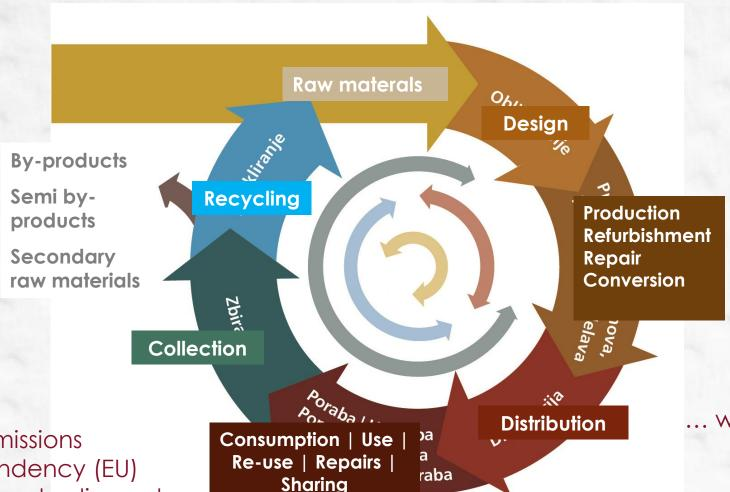
There are many misconceptions about the paper industry



## CIRCULAR ECONOMY



MHAI IS ITŠŠŠ



#### GOALS:

- •Reduction in CO<sub>2</sub> emissions
- Lower energy dependency (EU)
- Total elimination of waste disposal
- •Establish new business models and create new jobs

... written in the DNA of the paper industry



# 1. RAW MATERIALS



#### WOOD



- Paper industry has an important position in the cascading use of wood
- It uses low quality wood to produce high value added products

#### CHALLENGE:

>> To buy more wood in Slovenia, the fourth most woody country in the EU

>> "Slovene bnlb will", \$\$\$

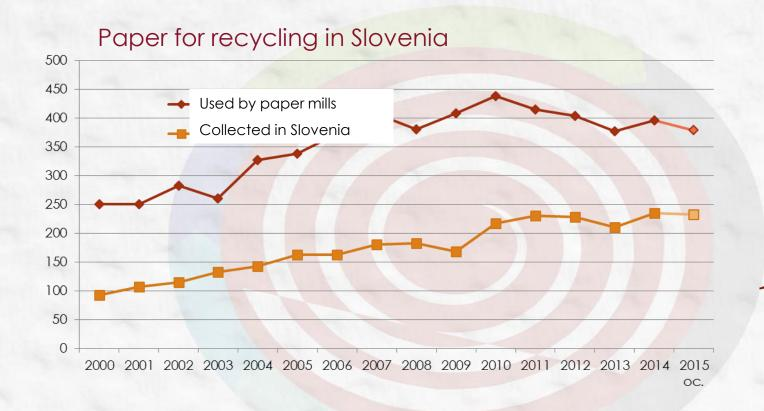






#### 2. RECYCLING





- In 2014, 55.7% of paper used in Slovenia was recycled (2015 est. 58.6%)
- 109.5 kg / capita of paper for recycling is collected in SI

Only 51.7% of paper for recycling collected in Slovenia is used by Slovene paper mills, which means that only a good 30% of paper for recycling required by them comes from domestic suppliers



## RECYCLING RATE







# 3. MATERIAL FLOWS AND PROCESSES



 Closed loops of resources and raw materials

- Cascading use of resources and raw materials
- Increasing the efficiency of the use of raw materials and processes
- Changing waste into raw materials, fuels



Quality certificates and environmental management certificates

CHALLENGE: instead of paying for disposal of waste sludge from paper mills we should change it into higher value added products and earn with them



#### 4. ENERGY

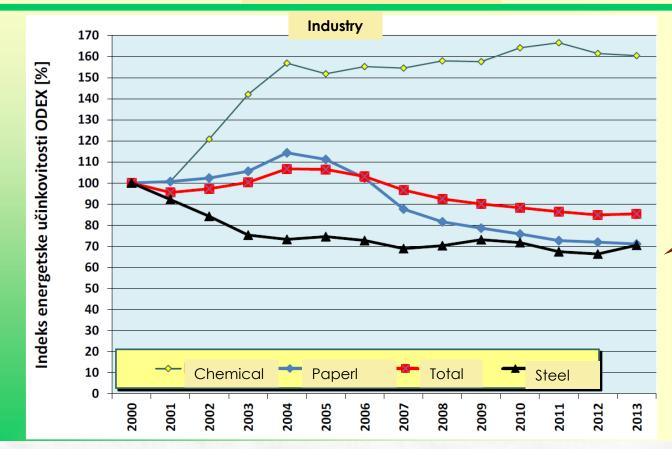




#### Industrial energy efficiency index (ODEX) in Slovenia

IJS - CEU

- Reduction in consumption of energy products
- Increase in energy efficiency



The paper industry ranks among the most energy efficient industries in Slovenia, next to the steel industry

Source: Jožef Stefan Institute, 2015

EUE

RES

ETS

 $CO^{5}$ 

**EXCISE DUTIES** 



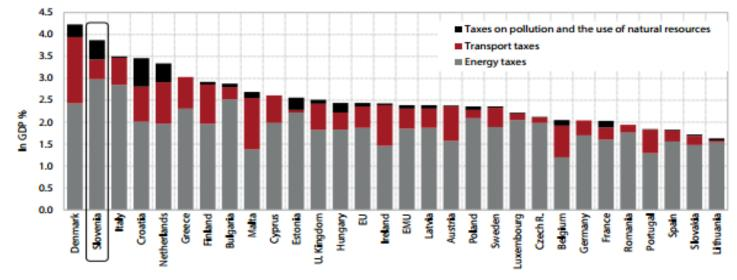
#### ENERGY TAX SCALE

Table: Share of revenue from environmental taxes in GDP, Slovenia, in %

	2000	2005	2006	2007	2008	2009	2010	2011	2012	2013
Slovenia	2.9	3.2	3.0	3.0	3.0	3.5	3.6	3.4	3.7	3.9
EU	N/A	2.5	2.4	2.4	2.3	2.4	2.4	2.4	2.4	2.4

Source: Eurostat Portal Page - Environment and Energy.

#### Figure: Revenue from environmental taxes, Slovenia and the EU, 2013



Source: Eurostat Portal Page - Environment and Energy.

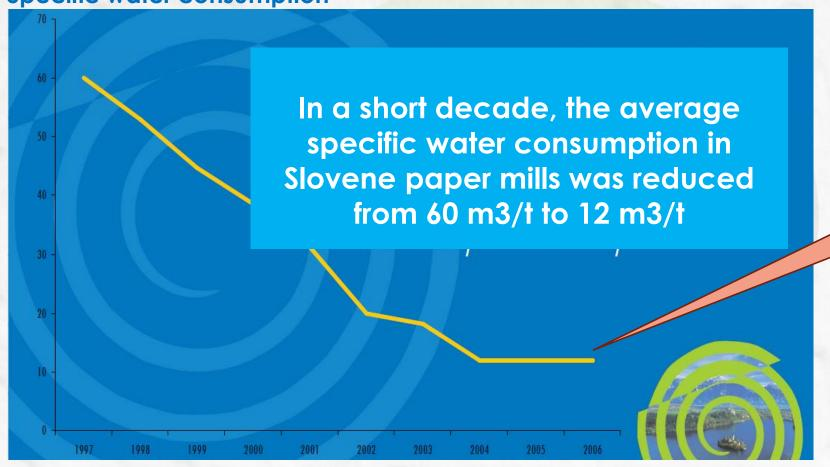
CHALLENGE:
Comparable energy
costs to those paid
by the competition in
other member states

<sup>&</sup>lt;sup>1</sup> Growth in transport taxes reflected an increase in annual road user charges and an additional tax on vehicles with more powerful engines introduced in the middle of 2012. Growth in taxes on pollution and the use of natural resources was underpinned by the CO2 tax on motor fuels, which was also introduced in the middle of 2012.

#### 5. USE AND CONSUMPTION OF WATER





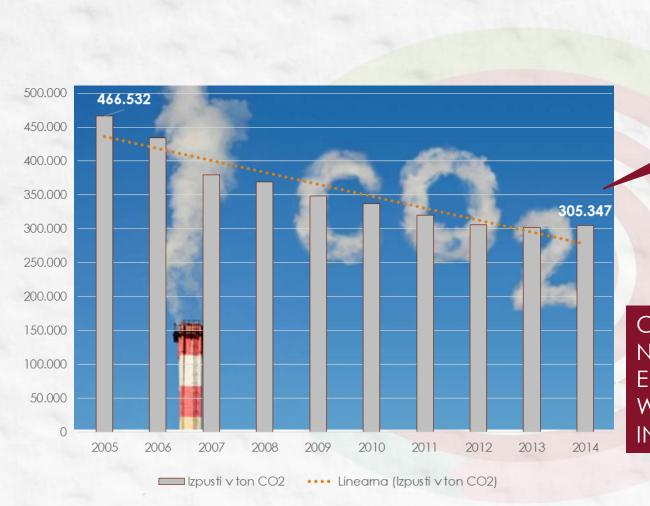


93% of process water is treated and used many times in paper mills, and in some cases it is even cleaner when returned to nature in accordance with the European environmental standards

CHALLENGE:
Environmental
legislation
New technologies?

## 6. GREENHOUSE GAS EMISSIONS





In 10 years, the Slovene paper industry reduced CO2 emissions by 34.6%

CHALLENGE:

New ETS after 2020

EU environmental goals >>> - 43% CO2 by 2030 Where are the limits of current technology??

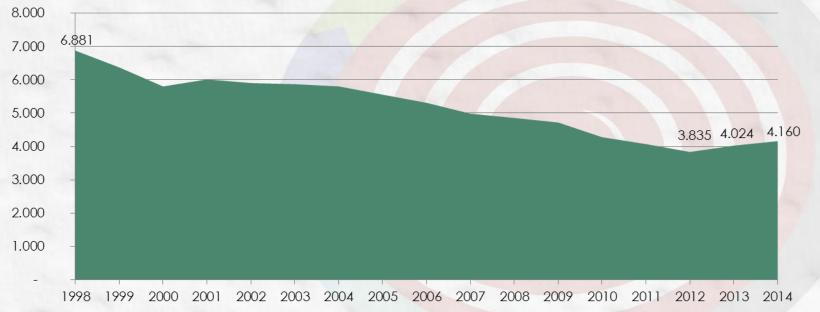
**INVESTMENTS** 

#### 7. RELIABLE EMPLOYER?



#### Number of employees in the paper and paper converting industry





# CHALLENGES: HOW TO PROCEED? Where to get personnel? How to provide appropriate training? ...multifunctional skills

TAX ON LABOUR

#### CONCLUSION



# The paper industry has environmental attributes, but that is not enough ....

- More active support from the state is required
- Investments, new knowledge
- Close cooperation among companies??



Thank you for your assension